

9SINPRO

HBU100 series

The HBU100 series of AC/DC switching mode power supplies provide 100 Watts of continuous output power . All supplies are UL94V-1 min compliant. All models meet FCC Part-18, CISPR-11 and EN55011 class B emission Limits, IEC 60601-1-2:2014 and are designed to comply with UL/cUL, TUV T-mark and conformity assessment in CE marking. All units are 100% burned in and tested.







* Wide Operating Voltage, 90 to 260 VAC, 47 to 63 Hz

100W Open Frame Medical Grade Power Supply

- * Single Output
- * Crowbar Mode Over Voltage Protection
- * Size : 2"x4"x1.02"
- * Input to Output: 2MOPP
- * High ESD immunity
- * Suitable professional healthcare facility
- * 3 year warranty




APPLICATIONS:

- * Patient Monitor
- * Ultrasound system
- * Portable medical device
- * Blood chemistry analyzer
- * Medical Image

GENERAL SPECIFICATION:

- * Short Circuit Protection: Auto Recovery
- * Cooling: Free Air Convection * Flammability Rating: UL94V-1
- * Protection Classes: Class I
- * Safety: IEC60601-1 Edition3.1, ES60601-1:2005(R2012), CSAC22.2 NO.60601-1:14, EN60601-1:2006/A1:2013







Flactrical Characteristics

Electr	ical Characteristics:	EN60601-1:2006/A1:2013				
Symbol	Characteristic	Condition	Min.	Тур.	Max.	Unit
Vins	Safety Approval Input Voltage Range	Safety Approval & Specification in Label	100		240	VAC
Vin	Input Operate Voltage Range	Detail to see Fig.1	90		260	VAC
Fi	Input Frequency	Sine wave	47		63	Hz
PF	Power Factor Correction		0.90		1	
Po	Output Power Range	See Rating Chart			100	W
Iil	Low Line Input Current	Full Load, Vin=100VAC		1.4		Α
Iih	High Line Input Current	Full Load, Vin=240VAC		0.7		Α
Irl	Low Line Input Inrush Current	Full Load, 25°C, Cool start, Vin=100VAC			50	Α
Irh	High Line Input Inrush Current	Full Load, 25°C, Cool start, Vin=240VAC			100	Α
Ik	Safety Ground Leakage Current	Vin=240VAC, Fi=60Hz			0.25	mA
η	Efficiency	Full Load, Vin=230VAC, Detail to see Rating Chart	Se	rt .		
△Voi	Line Regulation	Full Load, Vin=100~120VAC or 200~240VAC			1	%
OVP	Over Voltage Protection		112		132	%
OLP	Over Load Protection	Recovers automatically after fault condition is removed	110		150	%
ttr	Time of Transient Response	Io=Full Load to Half Load, Vin=110VAC			4	ms
thu	Hold-Up Time	Full Load, Vin=100VAC	Se	e Rati	ng Char	·t
ts	Start-up time	Full Load, Vin=100~240VAC			0.5	S
Ris	Insulation Resistance		50			ΜΩ
Тс	Temperature Coefficient	All Condition			±0.04	%/°C
HV	Dielectric Withstanding Voltage (P-S)	Primary to Secondary, limit current <10mA	4000			VAC
Vpg	Dielectric Withstanding Voltage (P-G)	Primary to PE, limit current <10mA	1500			VAC
EMI	EMC Emission	Compliance to EN55011 (CISPR11), EN60601-1-2	В			Class

Environmental:

Environmental:									
Symbol	Characteristic	c Condition				Unit			
То	Operating Temperature	Detail to see Fig.2 (Derate linearly from 100% load at 40°C to 50% load at 70°C)	-10		70	°C			
Ts	Storage Temperature	10 ~ 95% RH	-40		85	°C			
Но	Operating Humidity	non-condensing	0		95%	RH			
Hs	Storage Humidity		0		95%	RH			
ESDa	Electro Static Discharge	Air Discharge, IEC61000-4-2			15	kV			
ESDc	Electro Static Discharge	Contact Discharge, IEC61000-4-2			8	kV			
MTBF	Mean Time Between Failure	Operating Temperature at 25°C, Calculated per MIL-HDBK-217F	200k			h			
ELEV	Operating Altitude (Elevation)	All condition			3000	m			
VBR	Vibration	10 ~ 500Hz, 10min./1cycle, 60min. each along X, Y, Z axes			5	G			
Vsl	Surge Voltage	Line-Neutral			1	kV			
Vsg	Surge Voltage	Line-PE & Neutral-PE			2	kV			



9SINPRO

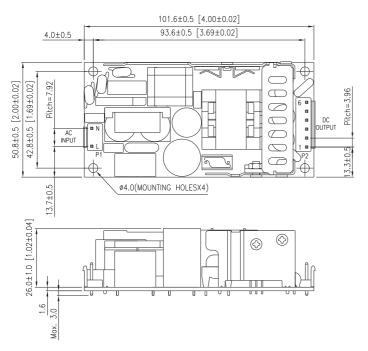
HBU100 series

V1 /

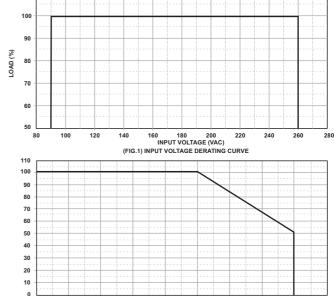
SPECIFICATION NOTE:

- 1. Output can provide up to peak load when the power supply starts up. Continuous staying in more than rated load is not allowed.
- 2. At factory, in 60% rated load condition, each output is checked to be within voltage accuracy.
- 3. Line regulation is defined by changing $\pm 10\%$ of input voltage from nominal line at rated load.
- 4. Load regulation is defined by changing $\pm 40\%$ of measured output load from 60% rated load.
- 5. The ripple is measured from peak to peak with a bandwidth-limit of 20MHz (Measured at the output connector with a 0.1uF ceramic capacitor and a 47uF electrolytic capacitor).
- 6. Hold up time is measured from the end of the last charging pulse to the time which the main output drops down to low limit of main output at rated load and nominal line.
- 7. Efficiency is measured at rated load, and nominal line.

MECHANICAL DIMENSIONS: (UNIT: mm[inch])



100W Open Frame Medical Grade Power Supply



20 30 40 50 TEMPERATURE (°C) (FIG.2) TEMPERATURE DERATING CURVE

PACKING:

-10

- 1. Net weight: $180^{\sim}250g$ approx.
- 2. Input connector mates with JST housing VHR-3N and JST SVH series crimp terminal..
- Output connector mates with JST housing VHR-6N and JST SVH series crimp terminal.

PIN CHART

MODEL PIN	1	2	3	4	5	6
HBU100-1XX	OUT	OUT	OUT	RTN	RTN	RTN

Rating Chart:

MODEL NO.	Voltage Range		Output Current (Based on the output volt.)		Maximum Output Pow	Ripple & N	Total Regul	Typ. Efficiency	Typ. No Load Consumption	Hold-Up Ti	Protection
	min	max	min	max	n ver	Noise	lation	ncy	Load ption	Time	Mode
	(VDC)	(VDC)	(A)	(A)	(W)	(mVp-p)	(%)	(%)	(W)	(ms)	Ф
HBU100-105	11.0	13.0	7.69	8.33	100	100	±3	86	0.5	16	Hiccup
HBU100-106	13.0	16.0	6.25	7.69	100	100	±3	86	0.5	16	Hiccup
HBU100-107	16.0	21.0	4.77	6.25	100	100	±3	87	0.5	16	Hiccup
HBU100-108	21.0	27.0	3.70	4.77	100	100	±3	88	0.5	16	Hiccup
HBU100-109	27.0	33.0	3.03	3.70	100	100	±3	88	0.5	16	Hiccup
HBU100-110	33.0	40.0	2.50	3.03	100	100	±3	88	0.5	16	Hiccup
HBU100-111	40.0	50.0	2.00	2.50	100	200	±3	88	0.5	16	Hiccup